Mean, Median, Mode and Range Intended for middle school students all the way to high school

How are these forms of data analysis different? How can I use them as a scientist?

Created by Marie @ thehomeschooldaily.com



- 1. Mean
- 2. Median
- 3. Mode
- 4. Range

When conducting experiments, data should be collected. As a scientist, one of our most important tasks is analyzing the data we collect. There are many methods used to analyze data. Today we are going to focus on four ways.

<u>Mean:</u>

The average of a group of numbers is called the mean. Do not round the number.

Mean = Sum of data / # of data



What is the <u>mean</u> of the data below?

2, 4, 6, 8, 10, 12

You must add all the numbers together. Take the sum of the numbers and divide by how many numbers there are.

What is the <u>mean</u> of the data below?

Mean = $(2 + 4 + 6 + 8 + 10 + 12) \div 6$

Mean = $42 \div 6$

Mean = 7

Mean Advantages & disadvantages

Advantages:

- Most popular measure in fields such as business, engineering and computer science.
- It is unique there is only one answer.
- •Useful when comparing sets of data.

Disadvantages:

• Affected by extreme values

<u>Median:</u>

The middle value, or the mean of the middle two values, when the data is arranged in numerical order. Think of a "median" being in the middle of a highway.

11, 12, 13, 14, 15

In this set of numbers, 13 is the median. It is found directly in the middle of the other numbers.

What is the median for the set of #'s below?

1, 2, 3, 4, 5

What is the median for the set of #'s below?



The number 3 is right in the middle of the list of numbers. What would you do if there were an even set of numbers? Let's look at an example.

How do I find the median for an even set of #'s?

5, 5, 10, 10, 10, 15, 15, 15, 20, 25

When dealing with a set of numbers that are even in number, you would average the 2 numbers in the middle together to find the median.

<u>Tip:</u> Listing the data in a line is the easiest way to find the median.

How do I find the median for an even set of #'s?

`\$,`\$, `YQ, `YQ, 10, 15, `I`\$, `I\$, **2**Q, 2\$

The numbers 10 and 15 both fall in the middle.

Average these two numbers to get the median.

2

Median Advantages & disadvantages

Advantages:

- Extreme values do not affect the median as strongly as they do the mean.
- Useful when comparing sets of data.
- It is unique there is only one answer.

Disadvantages:

•Not as popular as mean.

<u>Mode</u>:

The number that appears the <u>most</u>.

It is possible to have more than one mode, and it is possible to have no mode. If there is no mode-write "no mode", do not write zero (0).



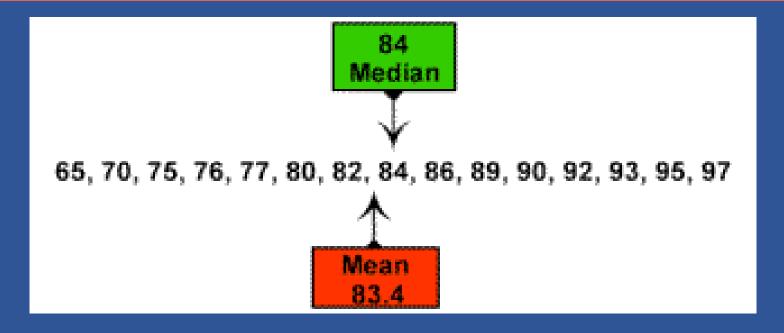
Can you find the mode in this number set?

6, 7, 8, 10, 12, 14, 11, 15, 14, 20

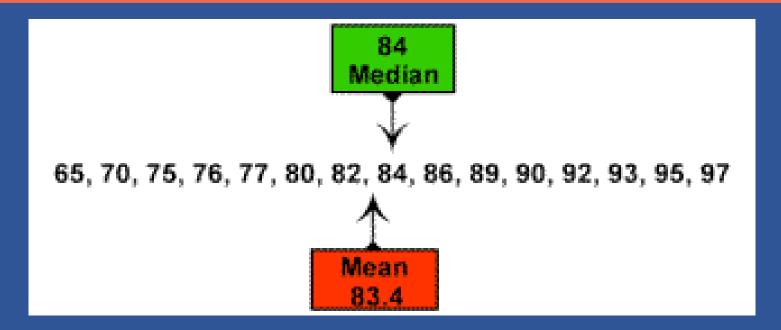
Can you find the mode in this number set?

6, 7, 8, 10, 12, 14, 11, 15, 14, 20 Yes, # 14 was repeated the most!

What is the mode in this number series?



What is the mode in this number series?



There is no mode.

Mode

ADVANTAGES & DISADVANTAGES

•Advantages:

 Extreme values do not affect the mode.

•Disadvantages:

- Not as popular as mean and median.
- Not necessarily unique may be more than one answer
- When no values repeat in the data set, the mode is every value and is useless.
- When there is more than one mode, it is difficult to interpret and/or compare.

Another important term to know is:


Range:

The range is the difference between the least number and the greatest number.

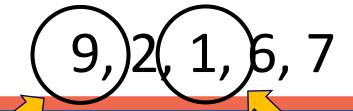
Greatest value – Least value = Range

What is the range in this number series? 9, 2, 1, 6, 7

Greatest value – Least value = Range



What is the range in this number series?




Greatest value – Least value = Range

 $1^{-}=8$

Can you find the <u>mean</u>, <u>median</u>, <u>mode</u>, and <u>range</u> for the following list of values:

13, 18, 13, 14, 13, 16, 14, 21, 13



Let's find the mean: 13, 18, 13, 14, 13, 16, 14, 21, 13

The *mean* is the usual average, so:

 $(13 + 18 + 13 + 14 + 13 + 16 + 14 + 21 + 13) \div 9 = 15$

Let's find the median: 13, 18, 13, 14, 13, 16, 14, 21, 13

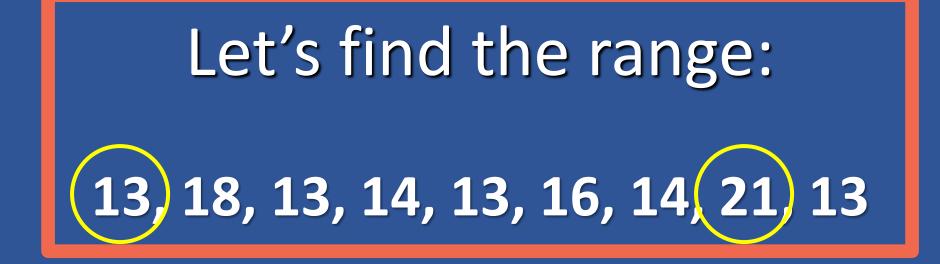
The *median* is the middle value, so rewrite the list in numerical order:

13, 13, 13, 13, 14, 14, 16, 18, 21

The median is 14.

Let's find the mode: 13, 18, 13, 14, 13, 16, 14, 21, 13)

The mode is the number that is repeated more often than any other. 13 is the mode.



The largest value in the list is 21, and the smallest is 13, so the range is

21 - 13 = 8.

Can you find the <u>mean</u>, <u>median</u>, <u>mode</u>, and <u>range</u> for the following list of values:



Let's find the mean: 1, 2, 4, 7

The *mean* is the usual average, so:

$$(1 + 2 + 4 + 7) \div 4 = 3.5$$

Let's find the median: 1, 2, 4, 7

The median is the middle number. In this example, the numbers are already listed in numerical order. There is no "middle" number, because there is an even number in the set.



In this case, the median is the mean (the usual average) of the middle two values:

$$(2 + 4) \div 2 = 6 \div 2 = 3$$



The mode is the number that is repeated most often, but all the numbers appear only once. <u>There is no mode.</u>



The range is the difference between the greatest number and the smallest number. The range is 6.

Scientists use all forms of data analysis. Each form can be useful if applied appropriately. However, it is important to understand that data can be presented to a reader in a misleading way without altering data. A scientist is human with their own bias. Learn how to read and decipher data for yourself. 😳

