


Find that!

Emergent Reader featuring sight words: find, that







Find that fish.




Find that bat.




Find that cup.




Find that hat.




Find that pig.




Find that cat.




Find that bell.



Find that duck.



Find that ring.



Find that dog.



Hi! Thank you for visiting <u>thehomeschooldaily.com</u>! So glad you were able to find a school tool you can use. Please feel free to use this activity for your own personal use or if you are the main teacher in a coop setting. I provide this free resource to encourage others to homeschool their own.

If you would like to share the file with others, I ask that you share by sending them a link to my website or to the page that hosts the file. Please do not send them a link directly to just the PDF file (the file you are at now).

You may not sell, copy, or alter my files as your own. You may not host my files on your own website without linking them to <u>thehomeschooldaily.com</u> and giving proper attribution to thehomeschooldaily.com.

May you be blessed on your homeschooling journey. Happy learning!

Marie

Find That! Reader

This emergent reader features the sight words: find, that. The sentence structure is repetitive and focuses on words that can be phonetically sounded out. The black and white images allow for ease of printing. This reader encourages students to find the noun in the sentence they read. Encourage your child to color the item once they find it. Happy Learning!